### Church Re-Entry Survey

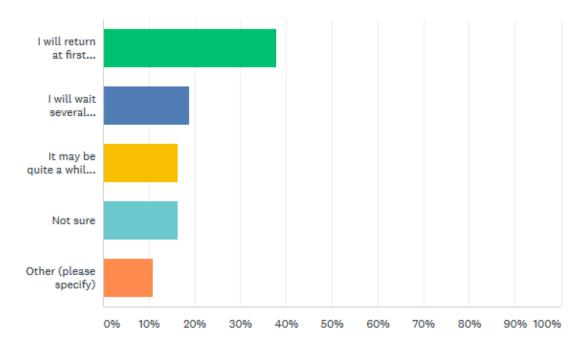
Second Presbyterian Church 6/5/20-6/15/20

### **General Notes**

- 18 questions/75 responses
  - 29 respondents said they were answering on behalf of their family
    - If you were to presume that the "family unit" included one other member of the Church, the survey could represent 75+29=104 members
- In this presentation, a graphical analysis by question is followed by text responses for that question, where applicable (other, concerns/comments)
- Note that where multiple responses were allowed, percentages of responses ARE NOT additive: For example, if X% of the respondents answered A and Y% answered B, it can not conclude that X+Y% answered A or B
  - As an example, see Questions 8 & 9 (Would you be willing to attend church on a different day and which day(s) would you attend?) for an example analysis

 When our local government lifts its ban or guidance against large public gatherings, which best describes your attitude toward returning to a worship service at Church? Select one:

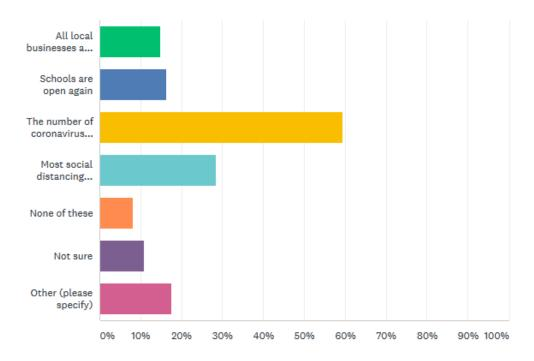




| ANSWER CHOICES  | ▼ RESPONSES | •  |
|---|-------------|----|
| <ul> <li>I will return at first opportunity but with some concerns and precautions</li> </ul> | 37.84%      | 28 |
| ▼ I will wait several additional weeks before I attend  | 18.92%      | 14 |
| ▼ It may be quite a while before I return   | 16.22%      | 12 |
| ▼ Not sure  | 16.22%      | 12 |
| ▼ Other (please specify) Respons  | ses 10.81%  | 8  |
| TOTAL   |             | 74 |

2. In addition to our local government guidance, are there other signals you would want to see before you return to attend a worship service at Church? Select all that apply:

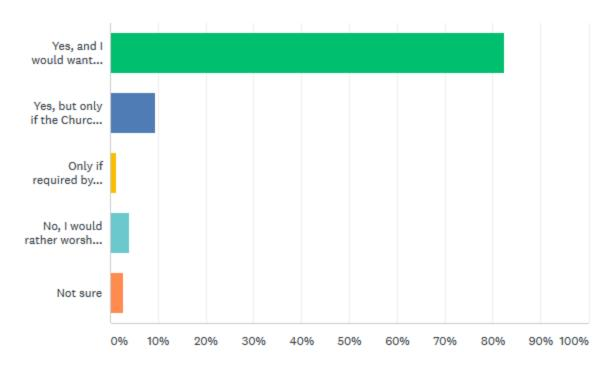
Answered: 74 Skipped: 0



| ANSWER CHOICES  | ▼ RESPONSES | •  |
|---|-------------|----|
| ▼ All local businesses are open again                     | 14.86%      | 11 |
| ▼ Schools are open again                                  | 16.22%      | 12 |
| ▼ The number of coronavirus cases near me is very small   | 59.46%      | 44 |
| ▼ Most social distancing recommendations have been lifted | 28.38%      | 21 |
| ▼ None of these   | 8.11%       | 6  |
| ▼ Not sure  | 10.81%      | 8  |
| ▼ Other (please specify) Response                         | s 17.57%    | 13 |
| Total Respondents: 74                                     |             |    |

#### 3. Would you be willing to wear a face mask?

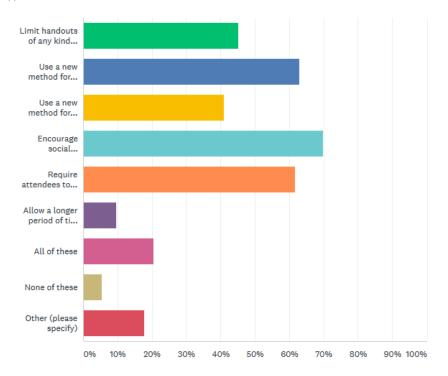
Answered: 74 Skipped: 0



| ANSWER CHOICES ▼   | RESPONSES | •  |
|--|-----------|----|
| <ul> <li>Yes, and I would want others around me to wear one as well</li> </ul> | 82.43%    | 61 |
| <ul> <li>Yes, but only if the Church requested it</li> </ul>                   | 9.46%     | 7  |
| <ul> <li>Only if required by local authorities</li> </ul>                      | 1.35%     | 1  |
| ▼ No, I would rather worship mask-free at home                                 | 4.05%     | 3  |
| ▼ Not sure   | 2.70%     | 2  |
| TOTAL  |           | 74 |

### **4.** What precautions, if any, do you expect Second Presbyterian to take for worship gatherings? Select all that apply:

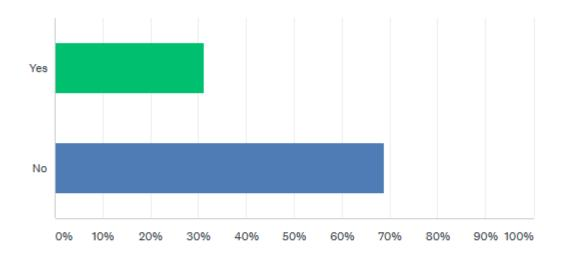
Answered: 73 Skipped: 1



| ANSWER CHOICES   | •  | RESPONSES | •  |
|--|----|-----------|----|
| ▼ Limit handouts of any kind (e.g., bulletins, information cards, etc.)    |    | 45.21%    | 33 |
| ▼ Use a new method for distributing Communion elements                     |    | 63.01%    | 46 |
| <ul> <li>Use a new method for collecting tithes and offerings</li> </ul>   |    | 41.10%    | 30 |
| ▼ Encourage social distancing in Sanctuary seating                         |    | 69.86%    | 51 |
| ▼ Require attendees to wear face masks                                     |    | 61.64%    | 45 |
| <ul> <li>Allow a longer period of time between worship services</li> </ul> |    | 9.59%     | 7  |
| ▼ All of these   |    | 20.55%    | 15 |
| ▼ None of these  |    | 5.48%     | 4  |
| ▼ Other (please specify) Response  | es | 17.81%    | 13 |
| Total Respondents: 73  |    |           |    |

# 5. Do you have children age 18 or younger who live with you and typically attend Church with you?

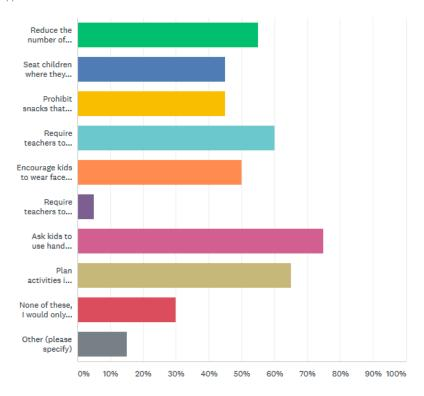
Answered: 74 Skipped: 0



| ANSWER CHOICES | RESPONSES | •  |
|----------------|-----------|----|
| ▼ Yes          | 31.08%    | 23 |
| ▼ No           | 68.92%    | 51 |
| TOTAL          |           | 74 |

6. What precautions, if any, do you expect the Church to take in children's and student small groups when they resume? Select all that apply:

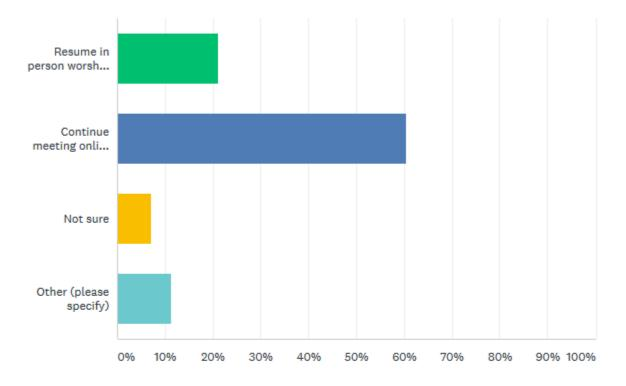
Answered: 20 Skipped: 54



| ANSWER CHOICES  | •   | RESPONSES | •  |
|---|-----|-----------|----|
| ▼ Reduce the number of people in each room or move to a larger room               |     | 55.00%    | 11 |
| ▼ Seat children where they cannot touch each other                                |     | 45.00%    | 9  |
| ▼ Prohibit snacks that would cause children to put their hands to their mouths    |     | 45.00%    | 9  |
| ▼ Require teachers to wear face masks   |     | 60.00%    | 12 |
| ▼ Encourage kids to wear face masks   |     | 50.00%    | 10 |
| ▼ Require teachers to wear gloves   |     | 5.00%     | 1  |
| ▼ Ask kids to use hand sanitizer before entering                                  |     | 75.00%    | 15 |
| ▼ Plan activities in which kids do not need to touch each other                   |     | 65.00%    | 13 |
| ▼ None of these, I would only feel comfortable having them with me in the service |     | 30.00%    | 6  |
| ▼ Other (please specify) Respons  | ses | 15.00%    | 3  |
| Total Respondents: 20   |     |           |    |

# 7. When our local government lifts its ban or guidance against public gatherings, which of the following would you prefer?

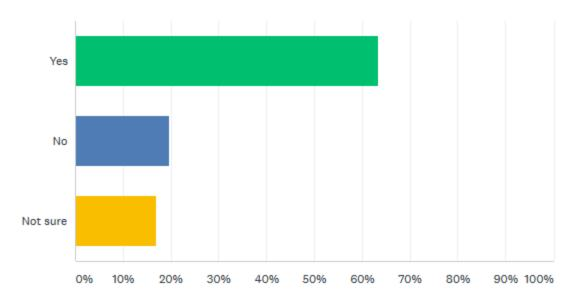
Answered: 71 Skipped: 3



| ANSWER CHOICES  | •         | RESPONSES | •  |
|---|-----------|-----------|----|
| ▼ Resume in person worship services at our Church immediately                             |           | 21.13%    | 15 |
| ▼ Continue meeting online for a few more weeks before resuming in person worship services |           | 60.56%    | 43 |
| ▼ Not sure  |           | 7.04%     | 5  |
| ▼ Other (please specify)  | Responses | 11.27%    | 8  |
| TOTAL   |           |           | 71 |

8. Would you be willing to attend a worship service on a different day or different time than you typically attend to allow people to be more spread out in the sanctuary?

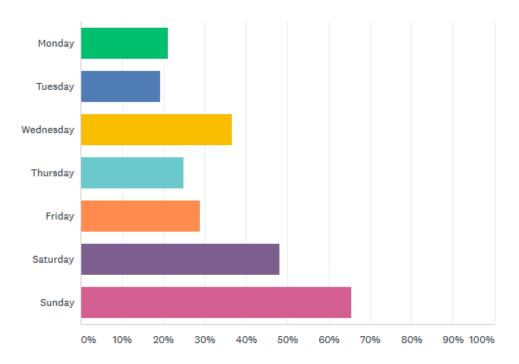
Answered: 71 Skipped: 3



| ANSWER CHOICES | ▼ RESPONSES | •  |
|----------------|-------------|----|
| ▼ Yes          | 63.38%      | 45 |
| ▼ No           | 19.72%      | 14 |
| ▼ Not sure     | 16.90%      | 12 |
| TOTAL          |             | 71 |

9. If we offered additional in-person service times, what day would you prefer to attend? Select all that apply:

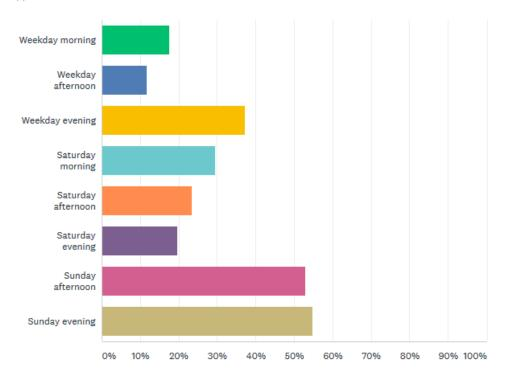
Answered: 52 Skipped: 23



| ANSWER CHOICES        | ▼ RESPONSES | •  |
|-----------------------|-------------|----|
| → Monday              | 21.15%      | 11 |
| ▼ Tuesday             | 19.23%      | 10 |
| ▼ Wednesday           | 36.54%      | 19 |
| ▼ Thursday            | 25.00%      | 13 |
| ▼ Friday              | 28.85%      | 15 |
| ▼ Saturday            | 48.08%      | 25 |
| ▼ Sunday              | 65.38%      | 34 |
| Total Respondents: 52 |             |    |

#### 10. What time of day would you prefer to attend? Select all that apply:

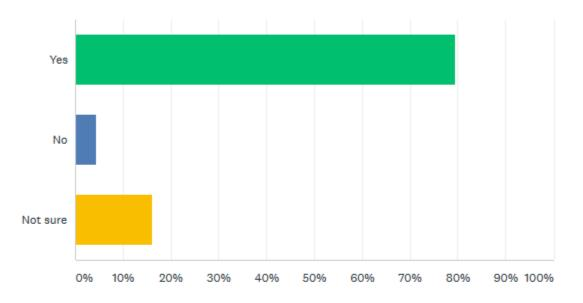
Answered: 51 Skipped: 24



| ANSWER CHOICES                         | • | RESPONSES | •  |
|--|---|-----------|----|
| ▼ Weekday morning                      |   | 17.65%    | 9  |
| ▼ Weekday afternoon                    |   | 11.76%    | 6  |
| ▼ Weekday evening                      |   | 37.25%    | 19 |
| ▼ Saturday morning                     |   | 29.41%    | 15 |
| <ul> <li>Saturday afternoon</li> </ul> |   | 23.53%    | 12 |
| <ul> <li>Saturday evening</li> </ul>   |   | 19.61%    | 10 |
| <ul> <li>Sunday afternoon</li> </ul>   |   | 52.94%    | 27 |
| <ul> <li>Sunday evening</li> </ul>     |   | 54.90%    | 28 |
| Total Respondents: 51                  |   |           |    |

# 11. Would you be willing to attend a worship service in the Chapel or the Fellowship Hall to ensure people in the Sanctuary are spread out?

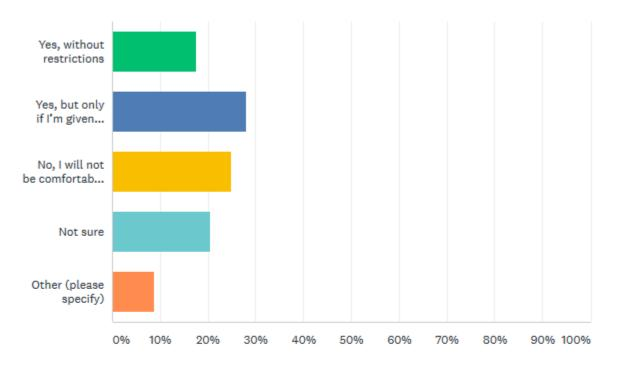
Answered: 68 Skipped: 7



| ANSWER CHOICES | ▼ RESPONSES | *  |
|----------------|-------------|----|
| ▼ Yes          | 79.41%      | 54 |
| ▼ No           | 4.41%       | 3  |
| ▼ Not sure     | 16.18%      | 11 |
| TOTAL          |             | 68 |

### 12. Would you be willing to return to volunteer as an usher or liturgist on Sunday mornings once we reopen for in-person worship services?

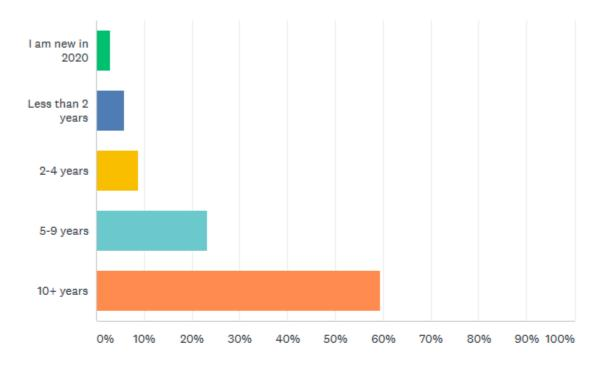
Answered: 68 Skipped: 7



| ANSWER CHOICES  | RESPON | SES 🕶 |
|---|--------|-------|
| <ul> <li>Yes, without restrictions</li> </ul>   | 17.65% | 12    |
| ▼ Yes, but only if I'm given proper protection like a face mask, gloves, etc.   | 27.94% | 19    |
| ▼ No, I will not be comfortable serving until all restrictions are lifted re: masks, gathering sizes, and social distancing | 25.00% | 17    |
| ▼ Not sure  | 20.59% | 14    |
| ▼ Other (please specify) Responses  | 8.82%  | 6     |
| TOTAL   |        | 68    |

#### 13. How long have you been attending Second Presbyterian?

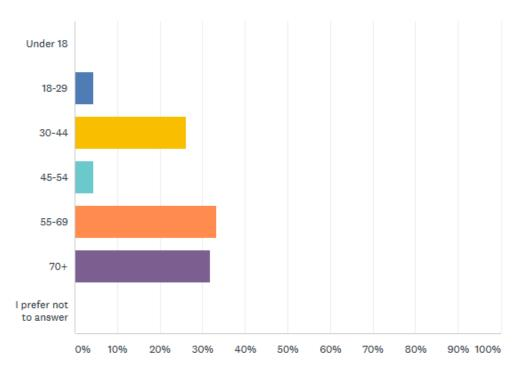
Answered: 69 Skipped: 6



| ANSWER CHOICES      | ▼ RESPONSES | •  |
|---------------------|-------------|----|
| ▼ I am new in 2020  | 2.90%       | 2  |
| ▼ Less than 2 years | 5.80%       | 4  |
| ▼ 2-4 years         | 8.70%       | 6  |
| ▼ 5-9 years         | 23.19%      | 16 |
| ▼ 10+ years         | 59.42%      | 41 |
| TOTAL               |             | 69 |

#### 14. What is your age?

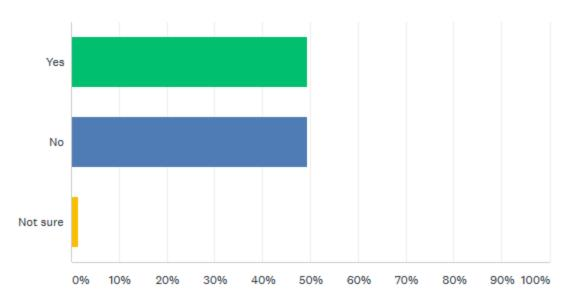
Answered: 69 Skipped: 6



| ANSWER CHOICES           | • | RESPONSES | •  |
|--------------------------|---|-----------|----|
| ▼ Under 18               |   | 0.00%     | 0  |
| ▼ 18-29                  |   | 4.35%     | 3  |
| ▼ 30-44                  |   | 26.09%    | 18 |
| <b>▼</b> 45-54           |   | 4.35%     | 3  |
| <b>▼</b> 55-69           |   | 33.33%    | 23 |
| ▼ 70+                    |   | 31.88%    | 22 |
| ▼ I prefer not to answer |   | 0.00%     | 0  |
| TOTAL                    |   |           | 69 |
|                          |   |           |    |

# 15. Are you or anyone in your household in a COVID-19 risk group? (eg., immune compromised, diabetic, etc.)

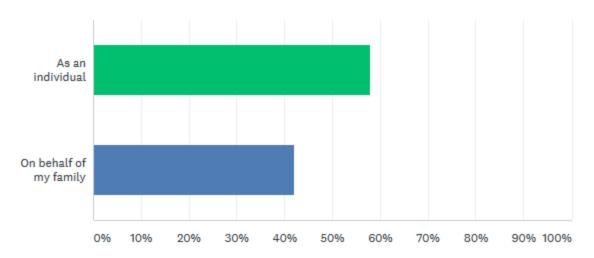
Answered: 69 Skipped: 6



| ANSWER CHOICES | ▼ RESPONSES | •  |
|----------------|-------------|----|
| ▼ Yes          | 49.28%      | 34 |
| ▼ No           | 49.28%      | 34 |
| ▼ Not sure     | 1.45%       | 1  |
| TOTAL          |             | 69 |

#### 16. Are you answering as an individual or on behalf of your family?

Answered: 69 Skipped: 6



| ANSWER CHOICES           | • | RESPONSES | •  |
|--------------------------|---|-----------|----|
| ▼ As an individual       |   | 57.97%    | 40 |
| ▼ On behalf of my family |   | 42.03%    | 29 |
| TOTAL                    |   |           | 69 |